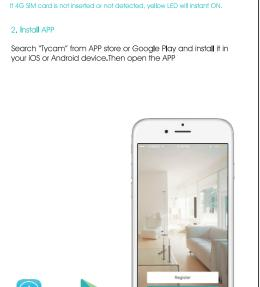


b) Press the on/off button for 3 seconds, then the device boots up.

If 4G SIM card is inserted and detected, network connection will start and yellow

External power use is preferred.

LED flashes slowly.



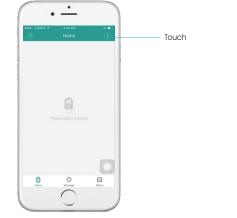
•Register by a valid email and set a proper password.

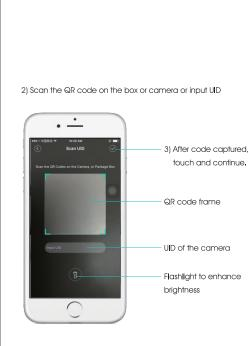
- 3. Create account
- •An validation email will be sent to this email address. Go
- to your mailbox and validate.

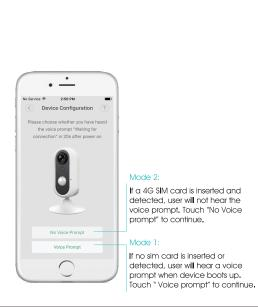
 After validation, please return to the sign-in page of APP and log in.

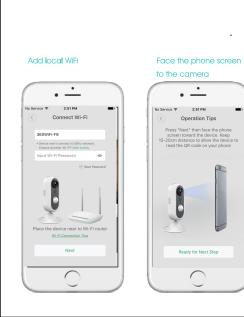


4. Add device



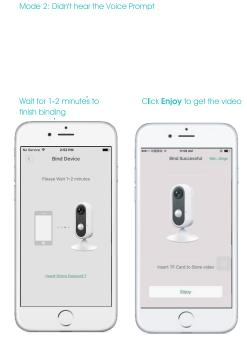












Specifications Quad-core 1.3GHz CPU Megapixels CMOS sensor Image sensor Image resolution 720P (1280*720), 640*352 Camera lens F2.0, 109° wide angle Video compression format H.264 Stream self-adaptation (BR: 0 -1Mbps) Video bitrate Frame Rate Max 30fps Audio working mode Two-way talk Audio compression format G.711A (16bit/ 8KHz) WiFi (IEEE802.11b / g / n), 4G (FDD-LTE: B1, B2, B3, B4, B5 / TDD-LTE: B38, B39, Network B40, B41)& 3G (WCDMA: B1, B2, B5, B8) P2P, WLAN Access way TF card (max 32G) Storage LED Three-color LED Snapshot IR night vision APP notification / SMS / Phone call/ Video iOS/Android Working environment -20°C~50°C, Humidity<95%

OTA	√
Security	128bit AES
Battery	3.7V / 450mAh
Consumption	<5W
Power supply	5V / 2A
Dimensions	120 (with base) ×70 (diameter)mi

